

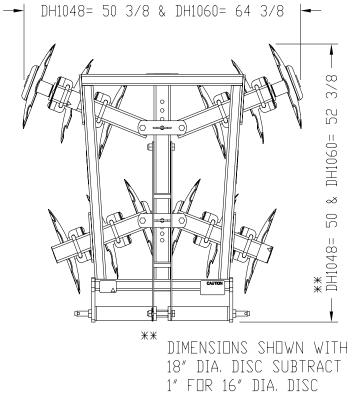
## Disc Harrows

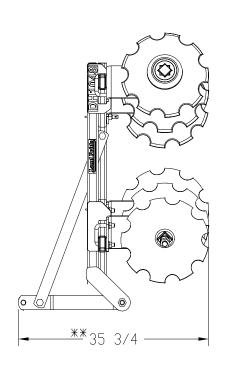
## DH10, DH15 and DH25 Series

	DH1048	DH1060	DH1560	DH1572	DH1590	DH2572	DH2596
3-Point hitch type	Cat. I (Fits Land Pride Quick Hitch)					Cat. I & Cat. II Fits Land Pride Quick Hitch	
Cultivation width	48"	60"	60"	72"	90"	72"	96"
Height	34 3/4"	34 3/4"	40 1/8"			40 1/4"	
Disc blade sizes	16"	16" or 18"	18"			20" or 22"	
Length with largest dia. disc blades	50"	51 3/8"	57 5/8"	60 1/8"	63"	70 3/4"	73 1/2"
Weight Standard Disc Larger Disc	421 lbs.	533 lbs 549 lbs.	628 lbs.	714 lbs.	865 lbs.	947 lbs. 1037 lbs.	1143 lbs. 1254 lbs.
Weight load per disc Standard Disc Larger Disc	35 lbs.	33 lbs. 34 lbs.	38 lbs.	34 lbs.	36 lbs.	47 lbs. 51 lbs.	48 lbs. 52 lbs.
No. of disc blades	12	16	16	20	24	20	24
Disc blade types	Notched or smooth					Front - notched Rear - smooth or notched	
Disc blade spacing	7 1/2"					7 1/2"	
Bearing hanger	3/8" Plate wit	h 5/8" u-bolts	3/8" Plate, 2 each 5/8" u-bolts			1/2" Plate, 2 each 5/8" u-bolts	
Bearing type, 2 per gang	Self aligning, sealed ball bearing						
Disc angle	Front & ro 0, 7, 14, &				angling adjustment handle		
Frame tubes	2" square		2 1/2" square			3" square	
Gang tube	3" x 1 1/2"		3" x 2"			4" X 3"	
Gang axle		1" Squ	are high carbon steel			1 1/8" Square high carbon steel	
Disc scrapers	Not av	ailable	Optional, Adjustable			Optional, Adjustable	
9" Center sweep	Not available Optional, Removes center ridge					nter ridge	



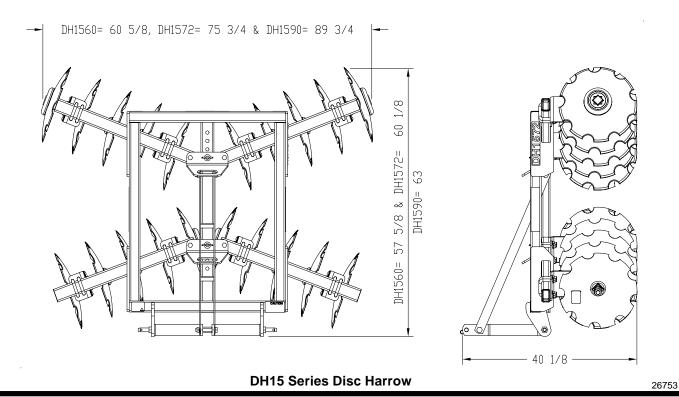
## Disc Harrows





**DH10 Series Disc Harrow** 

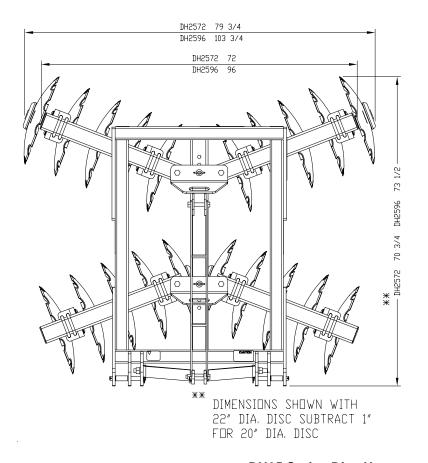
26751

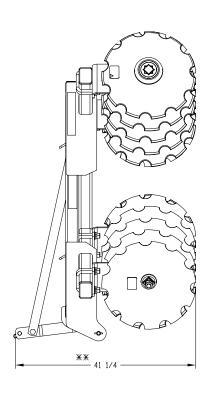


Designs, specifications, features and information are subject to change without notice.



## Disc Harrows





**DH25 Series Disc Harrow** 

26756