
CUICK-HITCHES

The True Timesavers.



Our Quick-Hitch Systems, designed in accordance with ASAE specifications, fit most Land Pride products and are a real time saver when working on multiple projects. Look for the Quick-Hitch System logo to denote applicable products throughout our product line.





Socket for ball hitch.

QH Series

QH15 Cat. 1 3-Point

 Overall Width (cm)
 32-5/8" (81)

 Overall Height
 22-5/16"

 Overall Length
 8-3/4"

Weight lbs (kg) 70 (32)

Lock Auto lock with quick release

Standard Heavy-duty hooks Heavy wall tubing

QH20 Cat. 2 3-Point

 Overall Width (cm)
 40" (102)

 Overall Height
 23-5/8"

 Overall Length
 8-7/8"

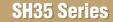
 Weight - Ib (kg)
 120 (54)

Lock Auto lock with quick release

Heavy-duty hooks Heavy wall tubing

Color:





SH35 Cat. 1 or 2 Hitch

Overall Width (cm) 46-3/8" (117)

Overall Height 25" **Weight - Ib (kg)** 225 (102)

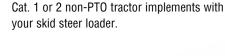
Lock Automatic on Lower 3-Point Hooks

Top Hook Adjustable

Adjustable Catagory Easily adapable for Cat. 1 or 2

Color:





The Skid Steer Hitch enables you to operate